

Address: 151 S University Ave #2600, Provo UT 84601 Email Address: <u>eh@utahcounty.gov</u> Phone: 801-851-7525

Date\_\_\_/\_\_\_/\_\_\_\_

#### Read the following before completing this application:

- A complete application with payment must be received 4 business days prior to the first day of the event to avoid a \$45 late fee. Incomplete applications will not be approved.
- Payment is accepted via cash, check, Visa, Mastercard and Discover.
- Permit fees are not refundable. Permits are not transferrable.
- Each booth location requires its own separate permit. Preparation of food at a separate commissary location requires an additional permit and inspection.
- All applications must be reviewed and approved by the inspector.

## NON-PERMITTED AT EVENT = DOUBLE PERMIT FEE \*\*\*\*

Booth Information					
Booth Name:	Owner Name:				
Mailing Address:	City/State/Zip:				
Email Address:	Phone Number:				
<b>Commissary Information</b> (Complete section if any foo	od is prepared off-site)				
Commissary Name:	Commissary Owner:				
Commissary Address:	City/State/Zip:				
Permitting Health Dept.:	Commissary Phone Number:				

	Fee Schedule FOR ENVIRONMENTAL HEALTH STAFF OFFICE USE ONLY									
	SUMMARY OF FEES Days Given Fee									
	Initial event of the year	Nur	nber of booths:		1-14	\$110		\$		
	Add 'l Event and/or Day	ys After the p	revious 14 Days		1-14	\$80	X's	\$		
	Seasonal / Farmers Mai	rket (16 Wee	ks)			\$280		\$		
			<b>OTHER FEES</b>			-				
	Non-Permitted Food Pe	rmit = Doubl	e Permit Fee					\$		
	Late Fees (Application w the first day of the event)	ith payment n	ust be received	4 business	days pri	<mark>or to</mark>	\$45	\$		
						Perr	nit Total	\$		
Darm	ant Data.	D Cash	□ Check		□ Cred	it/Deb	it			
Payn	Payment Date:          □ Cash         Check No.:         Approval No.:									
Perm	Permit No.: Received By:									
EHS	Approval Name (Print):			Initial:		D	ate:			



Address: 151 S University Ave #2600, Provo UT 84601 Email Address: eh@utahcounty.gov Phone: 801-851-7525

#### **Temporary Food Establishment Event Information**

- Please list the Utah County public event you plan to operate at with this permit.
- Please complete and submit pages one and two for each Farmers Market you are attending.
- If you decide to add events later, please resubmit pages one and two with the new event information listed.

**Event Hours:** 

Event Organizer Phone

#### **Event Information**

#### Name of Event:

**Event Location:** 

Date(s) of Event:

Event Organizor

Event Organizer:	Event organizer Phone:
Seasonal Farmers Market Information	
Farmers Market Name:	Farmers Market Location:
Farmers Market Organizer:	Farmers Market Organizer Phone:
Farmers Market Date(s):	Farmers Market Hours:

2024 Please circle dates of events on calendar below

JANUARY 2024									
S	М	Т	w	Т	F	S			
	1	2	3	4	5	6			
7	8	9	10	11	12	13			
14	15	16	17	18	19	20			
21	22	23	24	25	26	27			
28	29	30	31						

	MAY 2024									
S	S M T W T F									
			1	2	3	4				
5	6	7	8	9	10	11				
12	13	14	15	16	17	18				
19	20	21	22	23	24	25				
26	27	28	29	30	31					

SEPTEMBER 2024									
S	м	Т	w	т	F	S			
1	2	3	4	5	6	7			
8	9	10	11	12	13	14			
15	16	17	18	19	20	21			
22	23	24	25	26	27	28			
29	30								

#### FEBRUARY 2024 т s s W Т F М 2 3 1 9 10 4 5 6 7 8 11 12 13 14 15 16 17 18 19 20 21 22 23 24 25 26 27 28 29

	JUNE 2024									
S	м	Т	w	т	F	S				
						1				
2	3	4	5	6	7	8				
9	10	11	12	13	14	15				
16	17	18	19	20	21	22				
23	24	25	26	27	28	29				
30										

	OCTOBER 2024									
S M T W T F S										
		1	2	3	4	5				
6	7	8	9	10	11	12				
13	14	15	16	17	18	19				
20	21	22	23	24	25	26				
27	28	29	30	31						

	MARCH 2024									
S	м	т	w	т	F	S				
					1	2				
3	4	5	6	7	8	9				
10	11	12	13	14	15	16				
17	18	19	20	21	22	23				
24	25	26	27	28	29	30				
31										

APRIL 2024									
S M T W T F S									
	1	2	3	4	5	6			
7	8	9	10	11	12	13			
14	15	16	17	18	19	20			
21	22	23	24	25	26	27			
28	29	30							

JULY 2024										
S	м	Т	w	Т	F	S				
	1	2	3	4	5	6				
7	8	9	10	11	12	13				
14	15	16	17	18	19	20				
21	22	23	24	25	26	27				
28	29	30	31							

NOVEMBER 2024									
S	м	т	w	Т	F	S			
					1	2			
3	4	5	6	7	8	9			
10	11	12	13	14	15	16			
17	18	19	20	21	22	23			
24	25	26	27	28	29	30			

AUGUST 2024									
S M T W T F S									
				1	2	3			
4	5	6	7	8	9	10			
11	12	13	14	15	16	17			
18	19	20	21	22	23	24			
25	26	27	28	29	30	31			

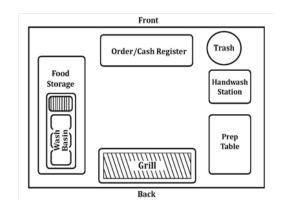
DECEMBER 2024									
S	M T W T F								
1	2	3	4	5	6	7			
8	9	10	11	12	13	14			
15	16	17	18	19	20	21			
22	23	24	25	26	27	28			
29	30	31							



Address: 151 S University Ave #2600, Provo UT 84601 Email Address: <u>eh@utahcounty.gov</u> Phone: 801-851-7525

#### In the following space, provide a drawing of your proposed Temporary Food Establishments.

- Draw and label all equipment, food preparation tables, food storage, dishwashing, and handwash station.
- See provided example.






Address: 151 S University Ave #2600, Provo UT 84601 Email Address: <u>eh@utahcounty.gov</u> Phone: 801-851-7525

Menu Items (List of Items on the Menu)							
Menu Item		epared Off-site?					
	Yes	No					
	1						
Conditions of Permit							

I hereby certify that all information provided is correct, and I fully understand that any deviation, without approval from the Utah County Health Department Environmental Health Services Division, may result in the suspension of any permit issued. I understand that compliance with all rules and regulations, as defined in the Utah Code R392-100 (Food Service Sanitation) and the Utah County Food Service Regulation, is a requirement for obtaining and maintaining a permit in Utah County. The permit is only valid for the public events and the inclusive dates listed on it. The Environmental Health Services Division can make additional requirements as necessary.

Applicant Name (Print): \_\_\_\_\_\_ Applicant Signature: \_\_\_\_\_

M	Modified Risk Assessment (Office Use Only)						
1	Does the establishment prepare, store, or serve any raw meat?		es 🔸	Risk 2			
1.	Does the establishment prepare, store, or serve any raw meat?		0	Proceed to 2			
2.	Does the establishment prepare, store, or serve 3 or more TCS		es 🔸	Risk 2			
	foods?		0	Risk 1			



**Temporary Food Establishment Application** Address: 151 S University Ave #2600, Provo UT 84601 Email Address: eh@utahcounty.gov Phone: 801-851-7525

**Initial next to the statements below, indicating that you understand and will abide by them**						
Statement	<b>Initial</b>					
Employees must follow health & hygiene protocols.						
Bare hand contact with any ready-to-eat food item is not allowed.						
The establishment must have at least <u>one person present with proof of a valid food handler</u> <u>permit.</u>						
A hand wash station with dispensed soap, paper towels and a continuous or (hands-free) spigot is required to be set up for use prior to beginning of any food preparation and must be maintained supplied throughout the event. <b>ESTABLISHMENT WILL BE CLOSED IF</b> <b>OPERATING WITHOUT A PROPERLY SETUP HAND WASH STATION</b>						
Dishwashing sink and air dry rack with the associated test strips must be set up and maintained throughout the event.						
Wastewater must be disposed to the public sewer system. Wastewater includes all liquid waste such as wash water and ice melt. Wastewater may not be discharged onto the ground, into storm drains, or waterways.						
Potable water must be used for all establishment operations. Hoses used for obtaining potable water must be food grade and dedicated to that use only.						
All garbage must be contained in leak-proof containers and properly disposed.						
Garbage and refuse containers must be provided in the booth. They must be lined with plastic bags, and disposal frequency must be adequate to prevent spillage or nuisance.						
All food must be prepared on-site, or at a permitted food establishment.						
All food must be obtained from a commercial source.						
<u>All Time and Temperature Control for Safety (TCS)</u> foods held cold shall be held at or below 41°F, including transport. All TCS foods held hot shall be held at or above 135°F at all times. FOODS REQUIRING TEMPERATURE CONTROL MUST BE DISCARDED IF HELD IN THE TEMPERATURE DANGER ZONE.						
The permit to operate must be posted in public view.						
<ul> <li>I understand the following conditions will warrant immediate closure:</li> <li>Lack of a valid permit.</li> <li>Lack of a properly set-up handwash station.</li> <li>Foods prepared at or brought from home.</li> <li>Imminent health hazards.</li> <li>Lack of equipment or capacity to hold foods under proper temperature control.</li> </ul>						
I have read through and acknowledge the understanding of all regulations on pages seven (7) thru ten (10)						



Address: 151 S University Ave #2600, Provo UT 84601 Email Address: <u>eh@utahcounty.gov</u> Phone: 801-851-7525

# THIS PAGE LEFT BLANK INTENTIONALLY



Address: 151 S University Ave #2600, Provo UT 84601 Email Address: <u>eh@utahcounty.gov</u> Phone: 801-851-7525

# <u>(Keep the following pages seven (7) thru ten (10) for your records)</u>


<mark>Please rea</mark>	<mark>d through the followin</mark> g	pages of regulations				
<b>Employees Must</b>	Employees Must Not	Food handlers must wash their hands:				
<ul> <li>✓ Wash hands</li> <li>✓ Use gloves/tongs/spatulas when touching food</li> <li>✓ Maintain personal cleanliness</li> <li>✓ Wear clean clothes</li> <li>✓ Use a hair restraint (hat, hair net, etc.)</li> </ul>	<ul> <li>x Work while sick</li> <li>x Smoke or eat in the food preparation/serving area</li> <li>x Allow any non-employees inside the booth</li> <li>x Touch ready-to-eat food with bare hands</li> </ul>	<ul> <li>Before beginning their shift</li> <li>Any time they leave and re-enter the food prep area</li> <li>After using the restroom, eating, or smoking</li> <li>After touching their clothing, hair, face or any part of their body</li> <li>After handling money or chemicals</li> <li>After sneezing, coughing, or using a tissue</li> </ul>				
Food workers may not work	if they are experiencing:	After taking out the garbage				
<ul> <li>Fever &amp; Sore Throat</li> <li>Jaundice</li> </ul>	<ul><li>Diarrhea</li><li>Vomiting</li></ul>	Any other time hands may become soiled or contaminated				
Ways to Avoid Touching	Food with Bare Hands					
Use Gloves	Use Tongs	Use a Spatula				
that is not properly se establishment.	required for all Temporary F et up prior to operating may re	ood Establishments. A handwash station esult in the immediate closure of the				
Handwash Se	- <b>F</b>	Required items for a Handwash Station				
WAT		Liquid Soap Paper Towels Five (5) Gallon Clean Water minimum <u>With Continuous Flow Spigot</u> Five (5) Gallon Discard Bucket				



Address: 151 S University Ave #2600, Provo UT 84601 Email Address: <u>eh@utahcounty.gov</u> Phone: 801-851-7525

## Please read through the following pages of regulations

# **Food Protection & Storage**



- Overhead protection is required on all Temporary Food Establishments
  - If establishment is not set on a hard surface or grass, ground cover is also required.
- All food, utensils, self-serve condiments, and equipment must be adequately covered to protect from possible contamination.
  - Single-use utensils should be stored with the handles facing the customer or should be wrapped.
  - $\circ$   $\;$  Food sampling should be done in a sanitary manner.
  - All food, utensils, and equipment must be stored at least 6 (six) inches off the booth floor on clean surfaces such as tables, shelves or pallets.
  - All equipment and utensils must be clean and in good repair. Food contact surfaces should be smooth, easily cleanable, and non-absorbent.
  - Raw meats (beef or pork) and poultry should be stored separately to avoid cross-contamination.



Address: 151 S University Ave #2600, Provo UT 84601 Email Address: <u>eh@utahcounty.gov</u> Phone: 801-851-7525

## Please read through the following pages of regulations

## **Cleaning & Sanitizing**



All food contact surfaces must be properly washed, rinsed, sanitized, and air dried before being put into use

# Dishwashing Sink Setup



# **Dishwashing Steps**

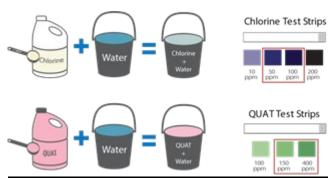
- **Step 1:** Wash dishes and utensils in hot, soapy water.
- **Step 2:** Rinse with water until detergent is no longer present.
- **Step 3:** Sanitize by soaking in sanitizer at least one minute. (Test strips are used to ensure the correct concentration.)

**Step 4:** Air dry on a clean rack.

# **Remember**

- All utensils must be washed and sanitized before use.
- Wastewater must be properly contained.
- All equipment and food contact surfaces used with TCS foods must be sanitized between tasks or every four (4) hours.

#### **Sanitizing Equipment**



\* All chemicals need to be properly **stored**, **labeled**, and **used** as recommended.

#### <u>Chlorine Sanitizer</u>

- Add 1 teaspoon of chlorine (7% strength) to 1 gallon of water.
- Test strips should read between 50-100 ppm.

#### Quaternary Ammonia Sanitizer

- Follow manufacturer instructions.
- Test strips should read between 150-400 ppm.

#### **Wiping Cloths**

• Wet wiping cloths should be stored in a bucket with sanitizing solution.



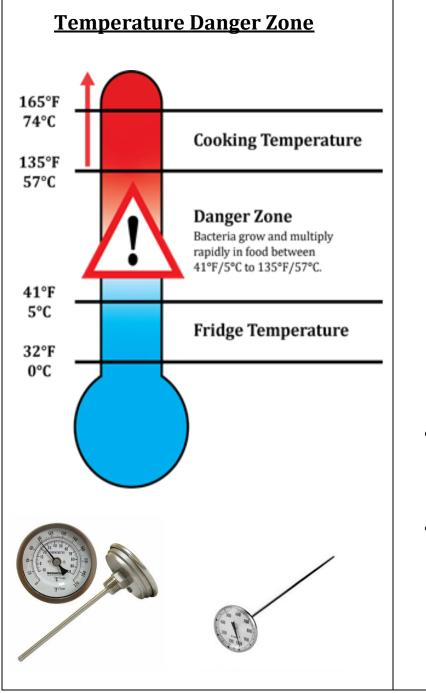
Address: 151 S University Ave #2600, Provo UT 84601 Email Address: <u>eh@utahcounty.gov</u> Phone: 801-851-7525

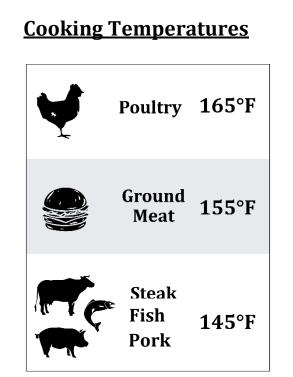
Please read through the following pages of regulations

#### **Temperature Control**



Any food requiring temperature control must remain above 135°F or below 41°F. Foods in the temperature danger zone must be discarded. Any leftover hot food may not be saved to re-serve to the public.





#### **Cooking Temperatures**

- A metal stem thermometer must be used to measure the internal temperature of cooked meats and poultry.
- Any reheated foods must be heated to 165°F.